Be Healthy Jefferson

Exploration of Harm Reduction Program Possibilities for South Jefferson County

BHC's Harm Reduction Meeting December 7, 2020, 11am







- Introductions
- What does a Rural Area Harm Reduction Program Look Like?
 - One Example: Mason County Program/Impacts
- Why Harm Reduction in South County Area?
 - What Does the Data Show?
 - Why Now, amid COVID?
 - RCORP-I Funding and Focus
 - You Tell Us: Area and Community's Negative Consequences of Drug Use?
- What in our Harm Reduction Toolbox could:
 - use more thought
 - be updated, or
 - be brought to the effort (Establish Baseline, Recovery Community Members, etc.)
- Brainstorm Next Steps





Harm Reduction

- What does that mean?
- What could it look like in a rural area?



What Is Harm Reduction?

Harm reduction is a set of practical strategies


Harm Reduction Program Exploration for South Jefferson County – December 3, 2020

and ideas aimed at reducing negative consequences associated with drug use.



C Harm Reduction Programs in a Rural Area?

- Stakeholder Meetings
- Overdose Prevention and
 - Naloxone Distribution
- Building Trust in Rural Communitie NEWSRADKO
- Service Connections







Why In South County

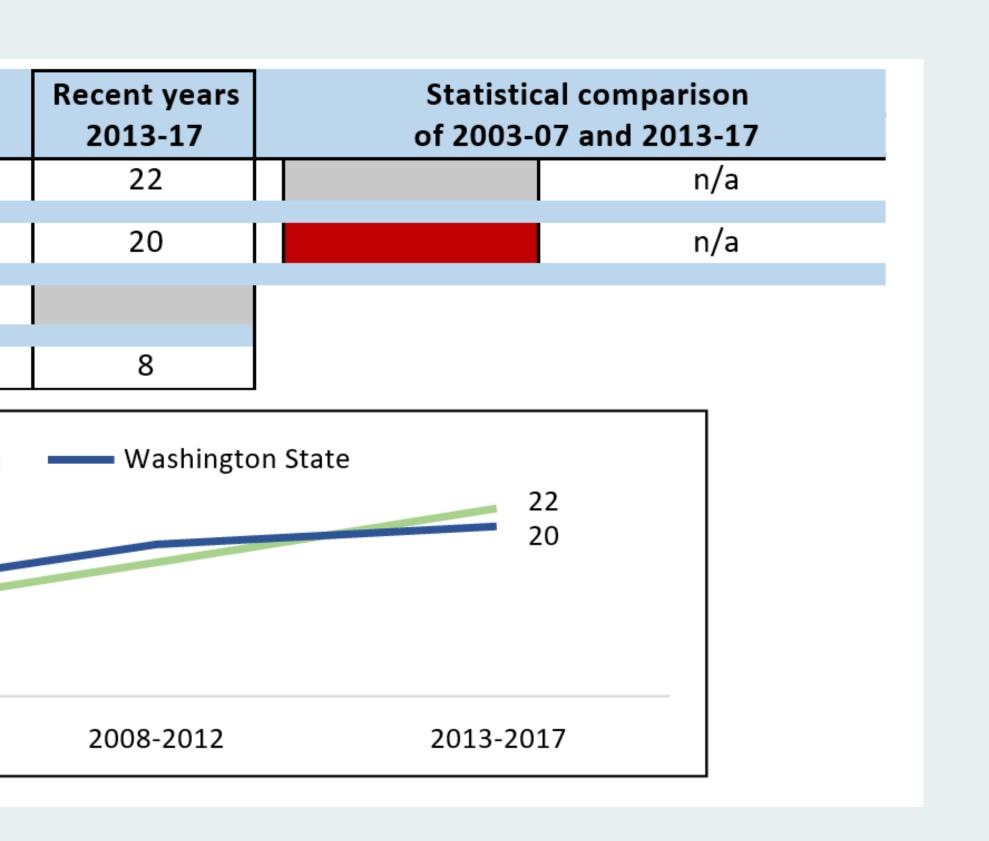
- What does the data indicate?
- Why now, in the midst of COVID?
- What funding is available?
- You tell us...



Data: Opioid Overdose Non-fatal Hospitalization Rate

The age-adjusted hospitalization rate per 100,000, where the primary and/or contributing causes were opioid-related

Age-Adjusted Rate per 100,0	000		rly years 2003-07				
Jefferson Cou	nty		10				
Washington S		12					
Statistical comparison: Jefferson vs. Washington:							
Average number of Jefferson residents per year:							
	lei oi jeii	erson	residents	speryear.			
-		30					
Trend over			residents				
Trend over	Age-adjusted rate per 100,000	30		Jefferson			



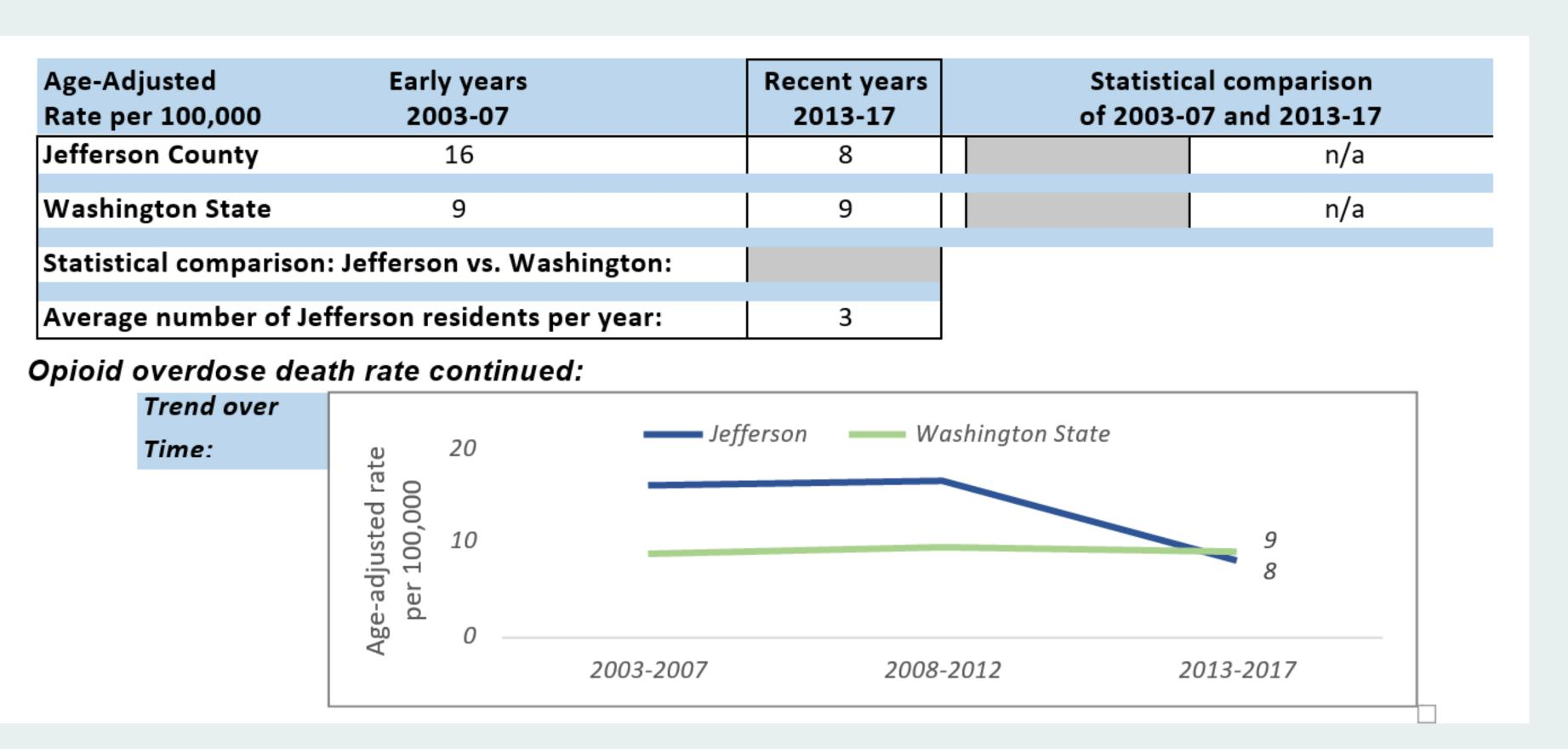




Data: Opioid Overdose Death Rate

The age-adjusted opioid overdose death rate per 100,000, where the primary and/or contributing causes were opioid related

Age-Adjusted	Early years
Rate per 100,000	2003-07
Jefferson County	16
Washington State	9
Statistical comparison	: Jefferson vs. Washington:
•	
Average number of Jef	fferson residents per year:



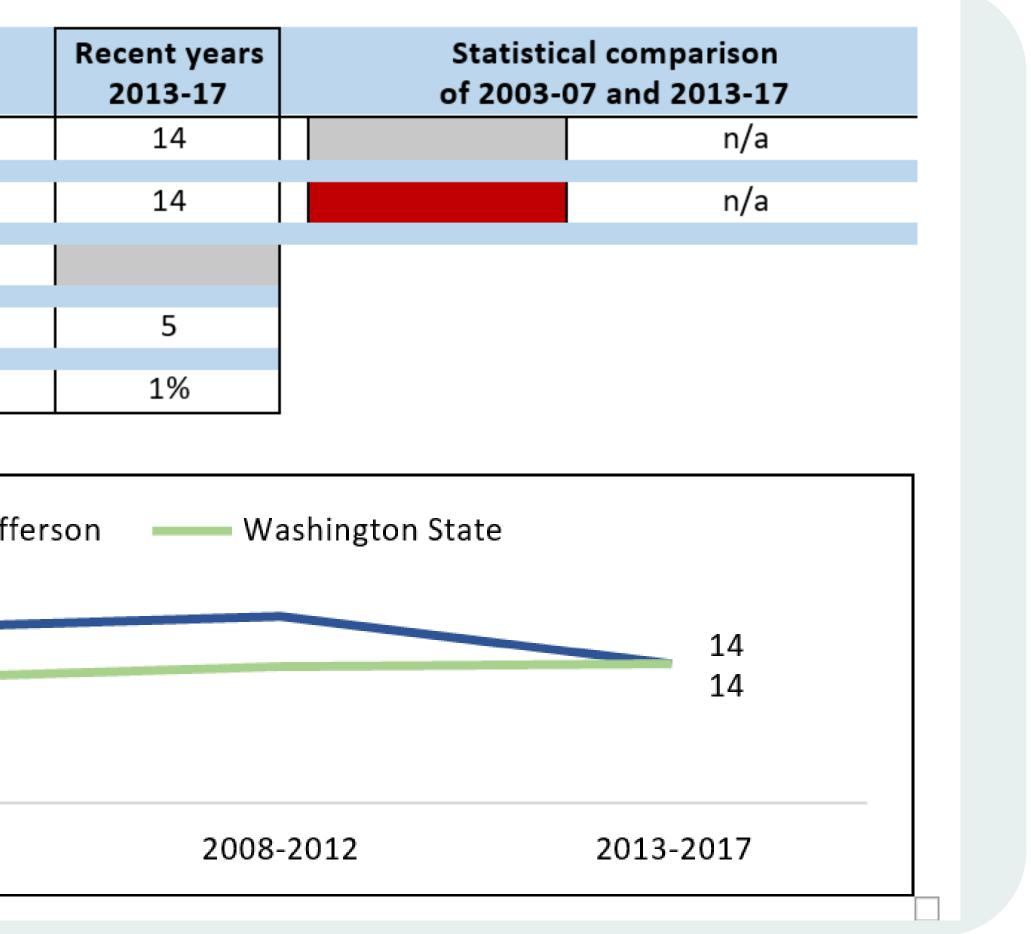




Data: Drug Overdose Death Rate (All Drugs)

The age-adjusted drug overdose death rate per 100,000, where the primary and/or contributing causes were drug-related

	+ + +]								
		Age-Adjusted			Early years					
		Rate per 100,0	00			2	003-07			
		Jefferson Coun	ity				18			
		Washington St	ate				13			
		Statistical comparison: Jefferson vs. Washington:								
Average number of Jefferson residents per ye									year:	
	Percent of total deaths: Drug overdose death rate continued:									
	т	rend over								ام۲
	т	ime:		ate						Jet
				Age-adjusted ra	per 100,000	20				
				-adj	ber 1	10				
				Age	<u> </u>	0				
								2003	-2007	



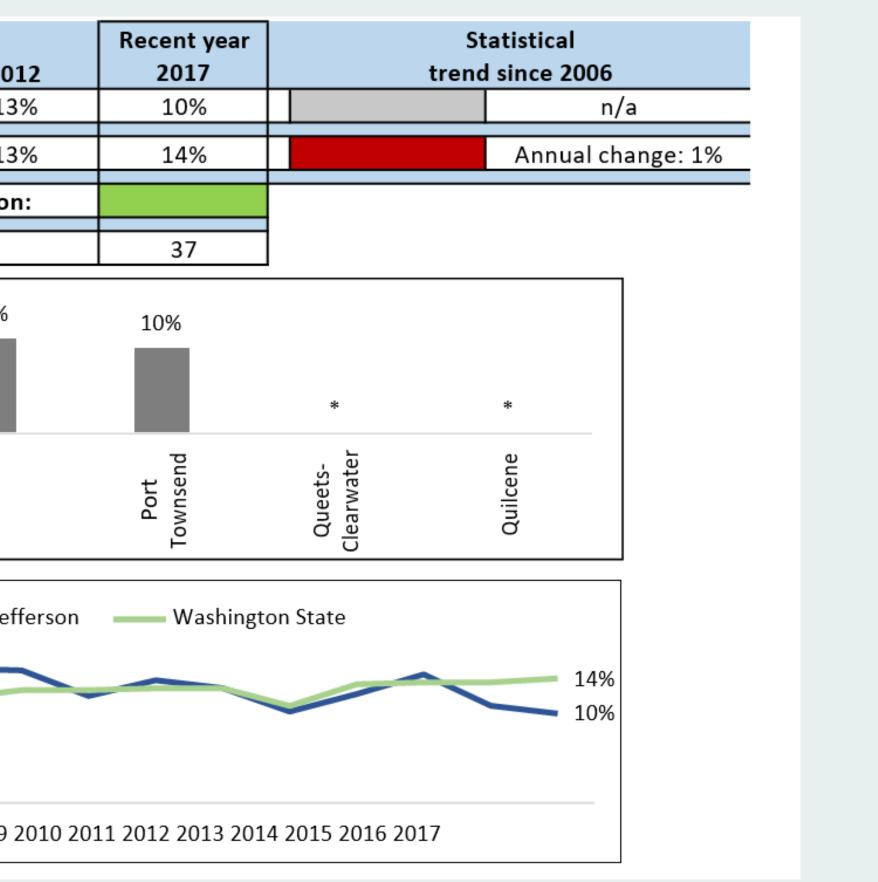




Data: Alcohol or Drug Related Deaths as a Total of All Deaths

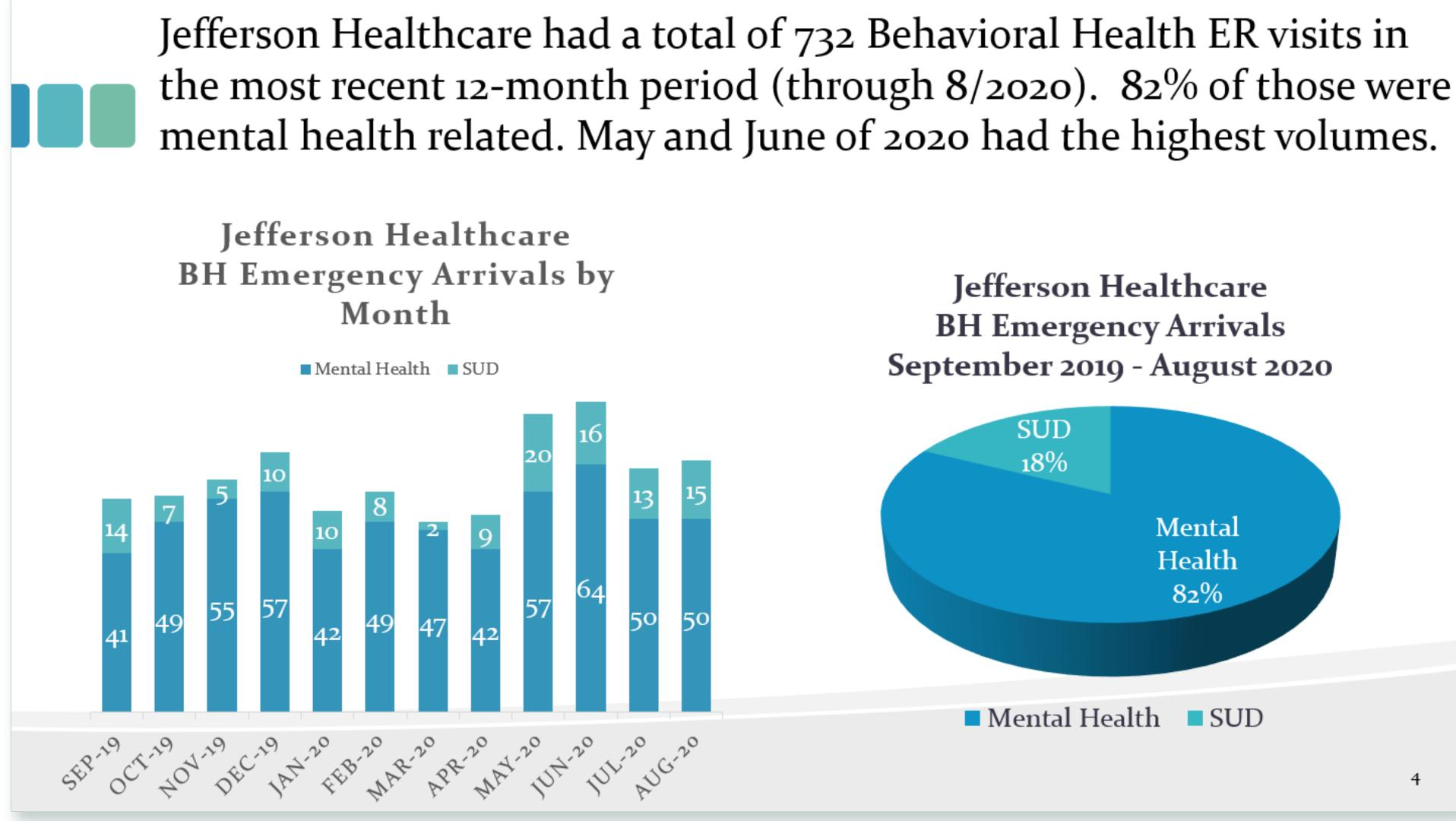
Deaths with alcohol- or drug-related causes per 100 deaths, including all contributory causes of death for direct and indirect associations with alcohol and drug abuse.

Deveentere			Fault waar				
Percentage			Early year 2006	20			
Jefferson Coun	ity		12%	13			
Washington St	ate		12%	13			
Statistical com	pariso	n: Jeff	erson vs. Wa	shingto			
Estimated number of Jefferson deaths:							
Sub-Groups: Jefferson 2013-17 * = data unreliable	15% 10% 5% 0%		Brinnon *	Chimacum			
Trend over Time:	% of all deaths	20% 10% 0%	2006 2007 20	Jef			









Harm Reduction Program Exploration for South Jefferson County – December 3, 2020





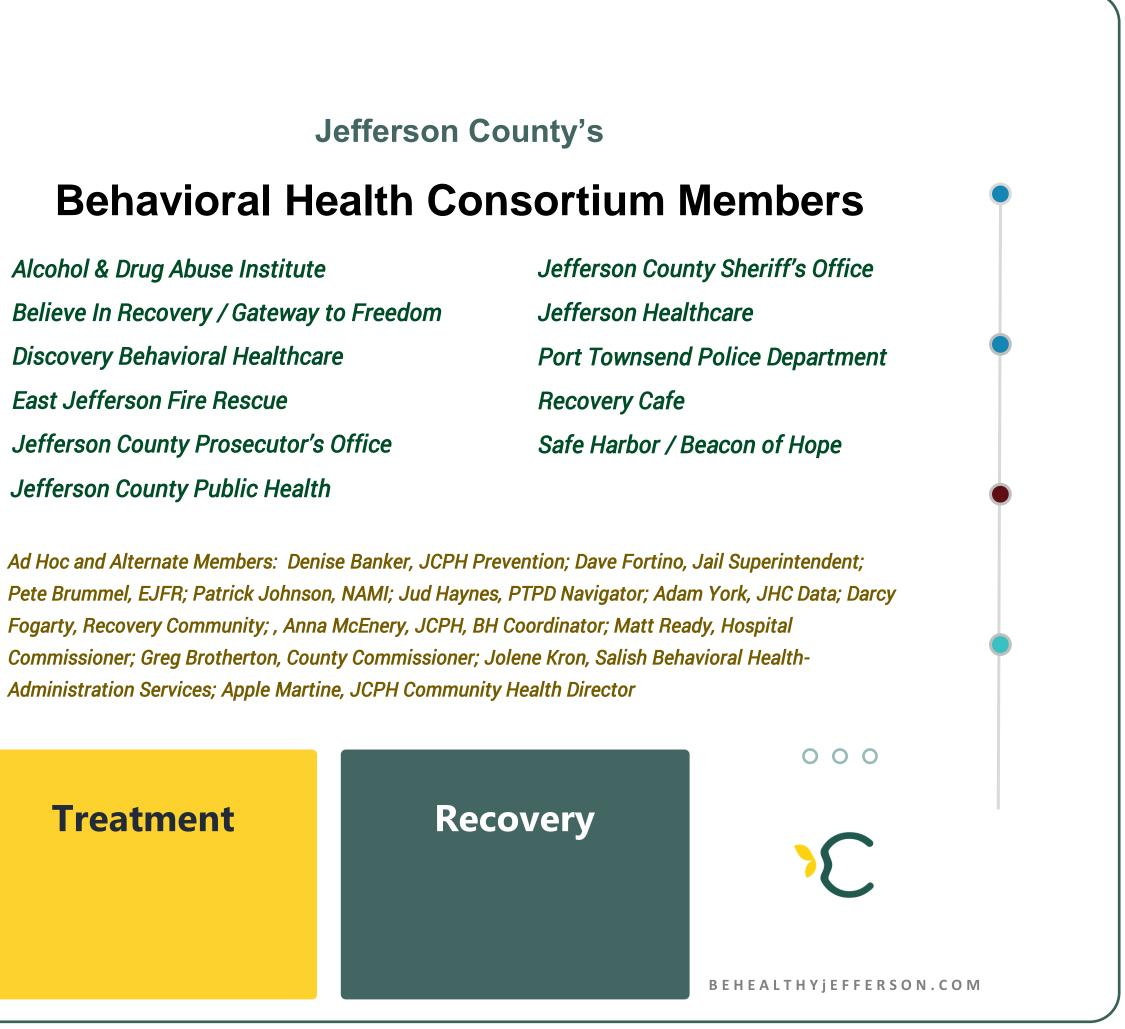
Funding: RCORP-Implementation Grant

Improve access to behavioral health services throughout **Jefferson County**

Alcohol & Drug Abuse Institute East Jefferson Fire Rescue Jefferson County Public Health

Prevention

Treatment





Grant-Required Core Activities

Prevention



Providers

sustainability

supports

000

Treatment

- Screen/Provide/Refer Patients with infectious implications
- **Recruit/Train/Mentor interdisciplinary** teams of SUD/OUD Clinical and Service
- Increase # of providers and social service professionals who treat/identify SUD/OUD through professional development and recruiting incentives

Reduce Treatment Barriers

- Strengthen collaboration with law enforcement and first responders to enhance response and emergency treatment to those with SUD/OUD.
- Train Providers and Admin staff to optimize reimbursement for treatment through proper coding/billing across insurances to ensure service provider
- Enable individuals, family and caregivers to find, access and navigate treatment for SUD/OUD as well as home and community based services and social

Recovery

- **Enhance discharge** coordination from inpatient treatment facilities and/or criminal justice system linkages to home and community-based services, social supports.
- Expand peer workforce and programming as interventionists in various settings including hospitals, emergency departments, law enforcement departments, jails, SUD/OUD treatment programs, and in the community.
- **P.3**

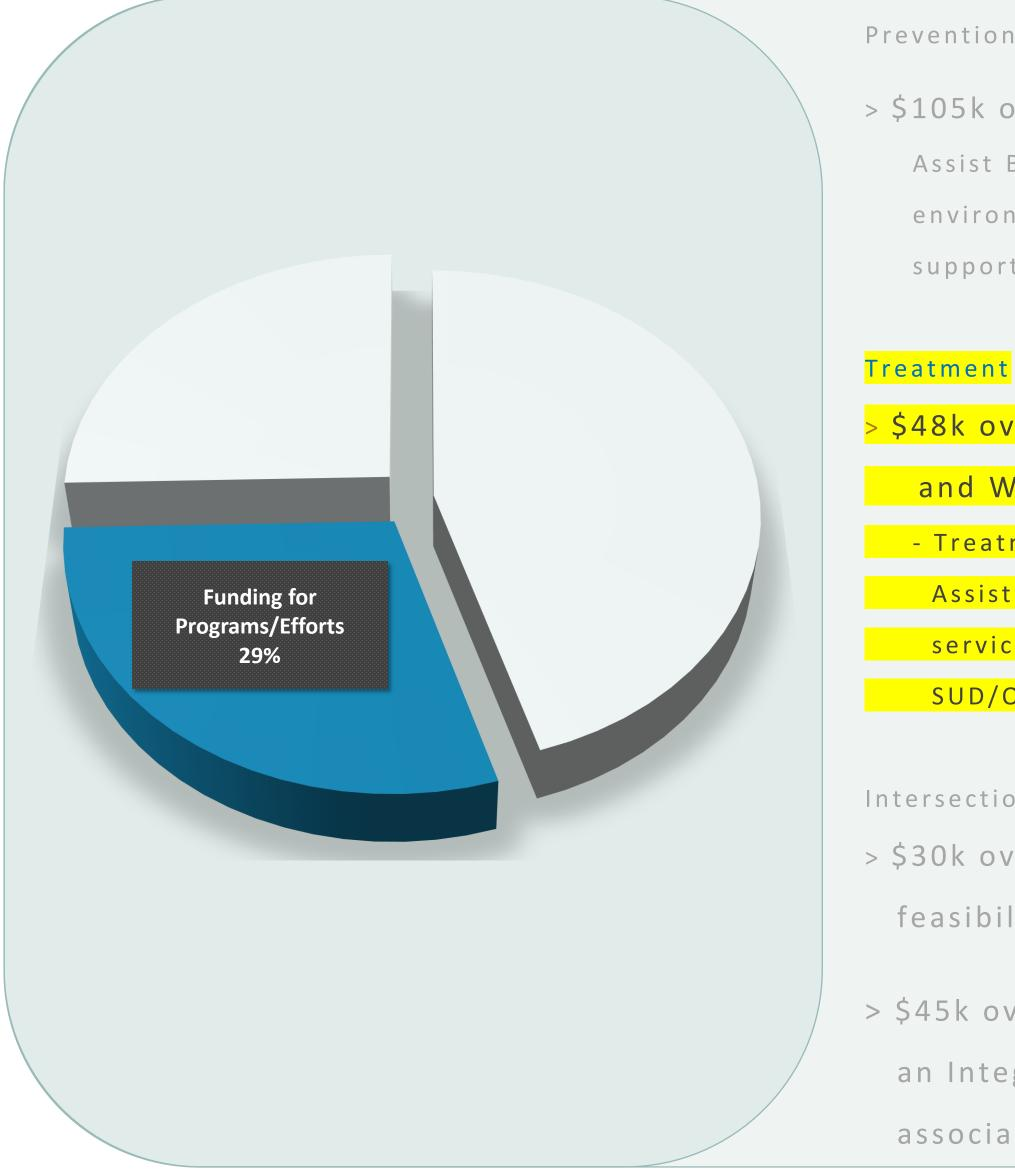
P.1

P.2

Support development of recovery communities, recovery coaches, and recovery community organizations to expand the availability of and access to recovery support services



RCORP-Implementation Fund Allocation



Prevention and Recovery

- > \$105k over three years to Recovery Cafe
 - Assist BHC to meet grant's requirements to provide an
 - environment conducive to recovery, provide Recovery Peer
 - support and oversee the development of a peer network

> \$48k over three years to Harm Reduction and

- and Wraparound Services in South Jefferson County
- Treatment
- Assist BHC to meet grant requirements to provide access to
- services and increased connection to those impacted by
- SUD/OUD in hard-to-reach rural areas
- Intersection of Prevention, Treatment, and Recovery
- > \$30k over three years to HFPD to determine
 - feasibility of a Crisis Stabilization Facility
- > \$45k over three years for Communication, Education
 - an Integration Plan and execution to address stigma
 - associated with addiction and mental illness





Are there negative consequences experienced, as a result of drug use, in South County's area and community?







What's In Our Tool Box?

- What could use more thought?
- What could be updated?
- What could be brought to the effort?



Next Steps?

We will...



We appreciate your support for CHIP's work

We look forward to collaborating together on this

work - and invite your feedback on today's session.





